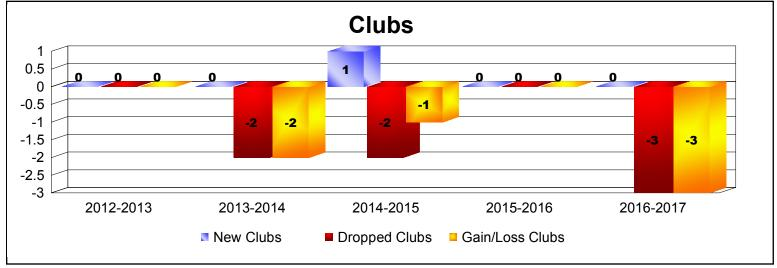
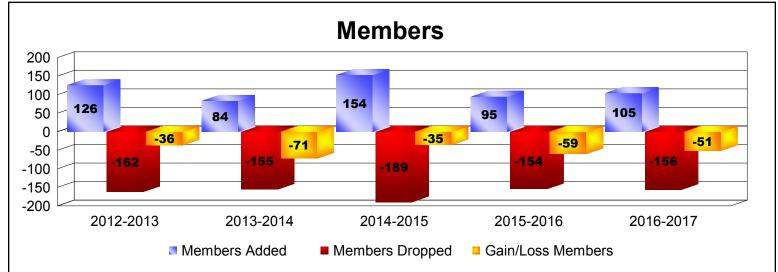
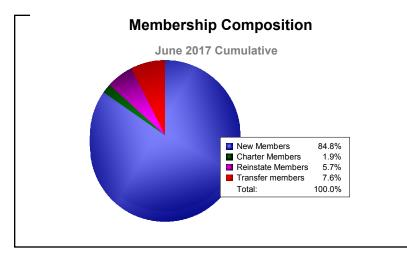
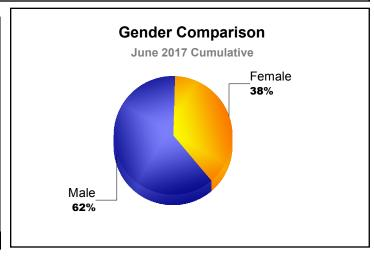
District 36 R As of June 2017 Cumulative

Year	New Clubs	Dropped Clubs	Gain/ Loss Clubs	New Members	Charter Members	Reinstate Members	Transfer Members	Total Member Added	Total Members Dropped	Gain/ Loss Members
2012-2013	0	0	0	110	2	7	7	126	-162	-36
2013-2014	0	-2	-2	71	0	3	10	84	-155	-71
2014-2015	1	-2	-1	112	21	15	6	154	-189	-35
2015-2016	0	0	0	84	3	3	5	95	-154	-59
2016-2017	0	-3	-3	89	2	6	8	105	-156	-51
Average	0	-1	-1	93	6	7	7	113	-163	-50









MBR0065 Page 1 of 1 7/21/2017 12:52:53PM